
# Keysight Technologies

# InfiniiVision Oscilloscope Probes and Accessories

For 1000 X-, 2000 X-, 3000A/T X-, 4000 X-, 6000 X-, 5000, 6000, and 7000 Series

Selection Guide





## Introduction

To achieve the best results from your scope, you need the right probes and accessories for your particular application. That is why Keysight Technologies, Inc. offers a complete family of innovative probes and accessories for InfiniiVision oscilloscopes. For the most up-to-date and complete information about Keysight's accessories, please visit our Web site at: www.keysight.com/find/probes

## Table of Contents

Introduction	02
Probe Compatibility Table	03
Passive Probes	05
Extreme Temperature Passive Probe	09
High-voltage Passive Probes	10
InfiniiMax Active Probes and Accessories	11
InfiniiMode Active Probes and Accessories	13
High-voltage Differential Active Probes	15
Single-ended Active Probes	19
Mixed Signal Oscilloscope Logic Probes	21
Clamp-on Current Probes	23
N7040A/41A/42A Rogowski Coil AC Current Probes	27
High-sensitivity Current Probes	28
Wedge Probe Adapters	30
Miscellaneous Accessories	31
T2A Probe Interface Adapter	33
Recommended Probes for Low-/Mid-speed Bus Measurements	

# Probe Compatibility Table

For ordering information when replacing your probe or probe accessory: Refer directly to the page number listed in the Table of Contents for your probe model.

To assist you in selecting the proper probe for your application: Use our probe compatibility table below to find the probes that are recommended for use with your 1000 X-, 2000 X-, 3000A/T X-, 4000 X-, 6000 X-, 5000, 6000, and 7000 Series InfiniiVision oscilloscope.

Probe type	Probe model	DSO 1000 X <sup>1</sup>	MSO/DSO 2000 X <sup>1</sup>	MSO/DSO 3000A/T X	MSO/DSO 4000 X/6000 X <sup>2</sup>
Passive probes,	N2142A 10:1/1:1 75 MHz (included in 1000 X 50MHz models)	Recommended			
page 5	N2140A 10:1/1:1 200 MHz (included in 1000 X 70/100MHz models)	Recommended			
	N2862B/N2841A 10:1 150 MHz (included in 70/100 MHz models)	Recommended	Recommended	Recommended	Recommended
	N2863B/N2842A 10:1 300 MHz (included in 200 MHz models)	Recommended	Recommended	Recommended	Recommended
	N2890A/N2843A 10:1 500 MHz (included in 350/500 MHz/1 GHz models)	Recommended	Recommended	Recommended	Recommended
	N2840A 10:1 50 MHz	Recommended	Recommended	Recommended	Recommended
	N2853A 10:1 350 MHz	Recommended	Recommended	Recommended	Recommended
	N2894A 10:1 700 MHz (included in 4000 X/6000 X models)	Recommended	Compatible	Compatible	Recommended
	N2889A 1:1/10:1 350 MHz	Recommended	Recommended	Recommended	Recommended
	N7007A 10:1 400 MHz	Recommended	Recommended	Recommended	Recommended
High-voltage passive probe, page 10	10076C 4 kV	Recommended	Recommended	Recommended	Recommended
Differential	1130B to 1134B 1.5 to 7 GHz	Incompatible	Incompatible	Recommended	Recommended
active probes,	N2750A to N2752A 1.5 to 6 GHz	Incompatible	Incompatible	Recommended	Recommended
page 11	N2791A 25 MHz	Recommended	Recommended	Recommended	Recommended
	N2891A 70 MHz	Recommended	Recommended	Recommended	Recommended
	N2790A 100 MHz (with AutoProbe)	Incompatible	Incompatible	Recommended	Recommended
	N2792A 200 MHz	Incompatible	Incompatible	Recommended	Recommended
	N2818A 200 MHz (with AutoProbe)	Incompatible	Incompatible	Recommended	Recommended
	N2793A 800 MHz	Incompatible	Incompatible	Recommended	Recommended
	N2819A 800 MHz (with AutoProbe)	Incompatible	Incompatible	Recommended	Recommended
	N2804A 300 MHz	Incompatible	Incompatible	Recommended	Recommended
	N2805A 200 MHz	Incompatible	Incompatible	Recommended	Recommended
Single-ended	N2795A 1 GHz (with AutoProbe)	Incompatible	Incompatible	Recommended	Recommended
active probes,	N2796A 2 GHz (with AutoProbe)	Incompatible	Incompatible	Recommended	Recommended
page 19	N2797A 1.5 GHz (with AutoProbe)	Incompatible	Incompatible	Recommended	Recommended
	N7020A 2 GHz	Incompatible	Incompatible	Recommended	Recommended
MSO logic	01650-61607 16-channel	Incompatible	Incompatible	Recommended	Recommended
probes, page 21	N2755A 8-channel MSO cable (included in 2000 X-Series MSOs)	Incompatible	Recommended	Incompatible	Incompatible
	N2756A 16-channel MSO cable (included in 3000, 4000, and 6000 X-Series MSOs)	Incompatible	Incompatible	Recommended	Recommended
Current probes,	1146B 100 kHz	Recommended	Recommended	Recommended	Recommended
page 23	N2780B 2 MHz (use with N2779A)	Compatible	Recommended	Recommended	Recommended
	N2781B 10 MHz (use with N2779A)	Compatible	Recommended	Recommended	Recommended
	N2782B 50 MHz (use with N2779A)	Compatible	Recommended	Recommended	Recommended
	N2783B 100 MHz (use with N2779A)	Compatible	Recommended	Recommended	Recommended
	1147B 50 MHz (with AutoProbe)	Incompatible	Incompatible	Recommended	Recommended
	N2893A 100 MHz (with AutoProbe)	Incompatible	Incompatible	Recommended	Recommended
	N7026A 150 MHz (with AutoProbe)	Incompatible	Incompatible	Recommended	Recommended
	N2820A 3 MHz/50 μA high sensitivity, 2 channel (with AutoProbe)	Incompatible	Incompatible	Recommended	Recommended
	N2821A 3 MHz/50 μA high sensitivity, 1 channel (with AutoProbe)	Incompatible	Incompatible	Recommended	Recommended
	N7040A/41A/42A Rogowski coil	Compatible	Compatible	Compatible	Compatible



The 1000 X, 2000 X-Series does not support AutoProbe interface active probes. The 4000 X- and 6000 X-Series comes with the Infiniium AutoProbe interface for higher probe power support.

# Probe Compatibility Table (Continued)

Probe type	Probe model	DS05000A 100 MHz	DS05000A 300 to 500 MHz	MSO/DSO6000A <sup>4</sup> 100 MHz	MSO/DS06000A <sup>4</sup> 300 MHz to 1 GHz MSO/DS07000A/B 100 MHz to 1 GHz
Passive probes, page 5	N2863B 10:1 300 MHz (included in 5000 Series 100/300 MHz)	Recommended	Recommended	Recommended	Compatible
	10070D 1:1 20 MHz	Recommended	Recommended	Recommended	Recommended
	10073D 10:1 500 MHz (included in 6000/7000 Series 300 MHz to 1 GHz and 5000 Series 500 MHz)	Compatible	Recommended	Compatible	Recommended
	10074D 10:1 150 MHz (included in 6000 Series 100 MHz)	Recommended	Compatible	Recommended	Compatible
	N2873A 10: 1 500 MHz (optional to 7000B)	Recommended	Recommended	Compatible	Recommended
	N7007A 10:1 400 MHz	Recommended	Recommended	Recommended	Recommended
High-voltage bassive probe, bage 10	10076C 4 kV	Recommended	Recommended	Recomm ended	Recommended
Differential active	1130B to 1134B 1.5 to 7 GHz <sup>1</sup>	Compatible	Recommended	Incompatible	Recommended
probes, page 11	N2750A 1.5 GHz	Incompatible	Incompatible	Incompatible	Incompatible
	N2791A 25 MHz	Recommended	Recommended	Recommended	Recommended
	N2891A 70 MHz	Recommended	Recommended	Recommended	Recommended
	N2790A 100 MHz (with AutoProbe)	Recommended	Recommended	Incompatible	Recommended
	N2792A 200 MHz	Recommended	Recommended	Incompatible	Recommended
	N2818A 200 MHz (with AutoProbe)	Incompatible	Incompatible	Incompatible	Incompatible
	N2793A 800 MHz	Recommended	Recommended	Incompatible	Recommended
	N2819A 800 MHz (with AutoProbe)	Incompatible	Incompatible	Incompatible	Incompatible
	N2804A 300 MHz	Incompatible	Incompatible	Incompatible	Incompatible
	N2805A 200 MHz	Incompatible	Incompatible	Incompatible	Incompatible
Single-ended	N2795A 1 GHz (with AutoProbe)	Recommended	Recommended	Incompatible	Recommended
ictive probes,	N2796A 2 GHz (with AutoProbe)	Recommended	Recommended	Incompatible	Recommended
page 19	N2797A 1.5 GHz (with AutoProbe)	Incompatible	Incompatible	Incompatible	Incompatible
	N7020A 2 GHz	Incompatible	Incompatible	Incompatible	Incompatible
Mixed signal oscilloscope logic orobes <sup>2</sup> , page 21	01650-61607 16-channel N6450-60001 2x8-channel (included in MS06000A, MS07000A/B)	Incompatible	Incompatible	Recommended	Recommended
Current probes,	1146B 100 kHz	Recommended	Recommended	Recommended	Recommended
age 23	N2780B 2 MHz (use with N2779A)	Recommended	Recommended	Recommended	Recommended
	N2781B 10 MHz (use with N2779A)	Recommended	Recommended	Recommended	Recommended
	N2782B 50 MHz (use with N2779A)	Recommended	Recommended	Recommended	Recommended
	N2783B 100 MHz (use with N2779A)	Recommended	Recommended	Recommended	Recommended
	1147B 50 MHz (with AutoProbe)	Recommended	Recommended	Incompatible	Recommended
	N2893A 100 MHz (with AutoProbe)	Recommended	Recommended	Incompatible	Recommended
	N7026A 150 MHz (with AutoProbe)	Incompatible	Incompatible	Incompatible	Incompatible
	N2820A 3 MHz/50 μA high sensitivity, 2 channel (with AutoProbe)	Incompatible	Incompatible	Incompatible	Incompatible
	N2821A 3 MHz/50 μA high sensitivity, 1 channel (with AutoProbe)	Incompatible	Incompatible	Incompatible	Incompatible
	N7040A/41A/42A Rogowski coil	Compatible	Compatible	Compatible	Compatible

<sup>1.</sup> The 1130B probe amplifier supports both single- and differential-ended measurements. Higher bandwidth InfiniiMax probe model 1131B, 1132B, and 1134B are also supported by 3000 X-, 4000 X-, 6000 X-, 5000, 6000 300 MHz to 1 GHz models and, 7000 Series.



<sup>2.</sup> Recommended for InfiniiVision MSOs only.

<sup>3.</sup> These Infiniium active probes are not supported by InfiniiVision Series scopes – 1152A, 1153A, 1154A, 1155A, 1159A, 1168A/B, 1169A/B, N2800A, N2801A, N2802A, N2803A, N2830A, N2831A, N2832A, N7000A, N7001A, N7002A, and N7003A.

<sup>4.</sup> MSO/DS06000A 100-MHz models do not support any Keysight active probes with AutoProbe interface.

#### **Passive Probes**

- Designed for optimal performance with your Keysight InfiniiVision Series oscilloscopes
- 1:1 and 10:1 attenuation ratio
- 20 to 700 MHz

#### Rugged, high-quality probes at a reasonable price

Keysight 10070-family passive probes are a great choice if you are looking for high quality at a very reasonable price. These general-purpose probes are designed specifically to give you optimal performance with your InfiniiVision Series oscilloscopes. Ruggedized for general-purpose measurements, they feature a durable cable and a solid stainless steel probe body encased with a hard, fracture-resistant plastic. They are designed and tested to ensure the probes operate in the toughest of conditions

The N28xxA/B low-cost, general-purpose passive probes provide up to 500 MHz bandwidth and feature a high input resistance of 10 M $\Omega$  for low probe loading. These probes provide a 10:1 attenuation ratio except for the N2889A, which provides a switch in the probe handle for switching the attenuation ratio between 1:1 and 10:1. The N284xA and N2853A are the new version of passive probes with improved frequency response over N2862B/63B/90A probes. These probes can be used in place of existing N2862B/63B/90A for better performance. The N2853A is a 10:1 passive probe with 2 m cable length for extended cable connection.

The N2873A/N2894A are 500-MHz/700 MHz 10:1 miniature passive probes that can be used with all InfiniiVision Series. Compact 2.5-mm probe head diameter, low input capacitance, and various fine-pitch probe tip accessories make the N2873A/N2894A passive probes ideal for probing densely populated IC components or surface-mount devices used in today's high-speed digital applications. The N2894A provides 700 MHz system bandwidth when used in conjunction with the 4000 X- and 6000 X-Series  $\geq$  1 GHz models. For more information about N2870A Series passive probes and accessories, refer to Keysight's literature number, 5990-3930EN.

The N2140A 200 MHz and N2142A 75 MHz low-cost passive probes are high-impedance probes with switchable attenuation ratio (1:1 and 10:1). These are compatible with the Keysight InfiniiVision EDUX1002A/G and DSOX1102A/G oscilloscopes or similar oscilloscopes with 1 Mohm BNC input.



# Passive Probes (Continued)

# Accessories available for 10070D/73D/74D passive probes

probes	
N4848A	Probe-tip-to-BNC (m) adapter,
	qty 2
5081-7696	Ground lead with alligator
	clip for 1007x and
	N2862B/63B/89A/90A
N4847A	Retractable hook tip for
	1007xC/D (not compatible with
	10076A/B), qty 2
N4849A	Dual-test lead adapter (for
	10070/3/4x), qty 2
5081-7690	Replacement parts accessory
	kit
10072A	Fine-pitch probing kit includes
	10 SMT clips and 2 dual-lead
	adapters
10075A	0.5 mm IC probing kit. Contains
	4 0.5 mm IC clips and 2
	dual-lead adapters

# Accessories available for N2140A/N2142A

N2141A	Accessory kit for N2140A
	passive probe, 2 sets
N2143A	Accessory kit for N2142A
	passive probe, 2 sets

# Accessories available for N2862B/63B/89A/90A and N2840A/41A/42A/43A/53A passive probe

I I-	
N2856A	Accessory kit (containing all
	standard accessories)
N2857A	Alligator ground lead, qty 1
N2859A	Replaceable probe tip
N2858A	Retractable hook tip, qty 1
N4827A	PCB socket adapter, qty 2
N4826A	Dual-lead adapter for, qty 2
N4828A	5 mm ground spring for, qty 2
1250-3978	BNC adapter

# Accessories available for N2873A/N2894A (and other N287xA Series passive probes)

N4829A	Probe tip kit (rigid and spring loaded), 10 each
N4831A	Sprung hook adapter 2.5 mm for N2870A/71A/ 72A/73A/75A, N2894A, qty 2
N4837A	Ground lead 15 cm, qty 2
0960-2908	10 self-adhesive copper pads 2x2
N4836A	Dual lead-adapter, 2.5 mm, 10 cm, qty 2
0960-2977	Ground lead 11 cm to Miniclip
0960-2978	Ground lead 11 cm to 0.8 mm socket
0960-2979	Rigid probe tips, qty 5
N4838A	Ground spring 2.5 mm, qty 2
0960-2981	Spring-loaded probe tip, qty 5
0960-2982	Ground blade 2.5 mm
0960-2983	IC cap 2.5 to 0.5 mm Green
0960-2984	IC cap 2.5 to 0.65 mm Blue
0960-2985	Insulating cap 2.5 mm
0960-2986	IC cap 2.5 to 1.27 mm Black
0960-2987	IC cap 2.5 to 1.27 mm Black
0960-2988	IC cap 2.5 to 0.8 mm Gray
0960-2989	IC cap 2.5 to 1.0 mm Brown
0960-2990	Adapter 2.5 to 0.8 mm socket
N4863A	2.5 mm probe tip-to-PCB adapter, horizontal
N4864A	2.5 mm probe tip-to-PCB adapter, vertical
	·

## Standard accessories that come with each probe

10070D/10073C/10074C	N2862B/63B/89A/90A and N2840A/41A/42A/43A/53A	N2873A /N2894A
Retractable hook tip, qty 1	Retractable hook tip, qty 1	Spring loaded probe tips, qty 2
Colored identification tag,	Colored identification tag,	Rigid probe tips, qty 2
2 each of 4 colors	2 each of 4 colors	
Ground bayonet, qty 1	Spring ground, qty 1	Ground blade, qty 1
IC insulation cap, qty 1	IC insulation cap, qty 1	Ground spring, qty 1
Adjustment tool, qty 1	Insulation cap, qty 1	Sprung hook, qty 1
Ground lead, qty 1	Adjustment tool, qty 1 (with N2862B/63B), qty 2 (with N2889A/90A)	Ground lead, qty 1
BNC adapter, qty 1	Ground lead, qty 1	Copper pads, qty 2
	BNC adapter, qty 1	IC cap to 0.5 mm, 0.65 mm, 0.8 mm, 1 mm, 1.27 mm, qty 1 each
	Probe tip, qty 1	BNC adapter, qty 1
		Insulating cap, qty 1
		Protection cap, qty 1
		Trimmer tool, qty 1
		Color coded rings, 3x4 colors



# Passive Probes (Continued)

# Ordering information for Keysight passive probes

N2142A	10:1/1:1 75 MHz passive probe
N2140A	10:1/1:1 200 MHz passive probe
10070D	1:1 20 MHz passive probe
N2840A	10:1 50 MHz passive probe
N2862B/N2841A	10:1 150 MHz passive probe
N2853A	10:1 350 MHz passive probe (2 m cable)
10074D	10:1 150 MHz passive probe
N2863B/N2842A	10:1 300 MHz passive probe
N2889A	10:1/1:1 350 MHz passive probe
10073D	10:1 500 MHz passive probe
N2890A/N2843A	10:1 500 MHz passive probe
N2873A	10:1 500 MHz miniature passive probe
N2894A	10:1 700 MHz miniature passive probe
N7007A	10:1 400 MHz extreme temperature passive probe (2 m cable)



10073D/74D passive probe



N2873A/N2894A passive probe with standard accessories



N2140A/42A passive probe



N2862B/63B/90A passive probe



N2889A 10:1/1:1 passive probe



N2840A/41A/42A/43A/53A passive probe



# Passive Probes (Continued)

# Characteristics for Keysight passive probes

	10070D	10073D	10074D	
Bandwidth	20 MHz	500 MHz	150 MHz	
Risetime (calculated)	< 17.5 ns	< 700 ps	< 2.33 ns	
Attenuation ratio	1:1	10:1	10:1	
Input resistance	1 ΜΩ	2.2 ΜΩ	10 ΜΩ	
Input capacitance	Approx 70 pF	Approx 12 pF	Approx 15 pF	
Maximum input (dc + peak ac)	300 Vpk CAT I	500 Vpk CAT I	500 Vpk CAT I	
	150 Vpk CAT II	400 Vpk CAT II	400 Vpk CAT II	
Compensation range	None	6 to 15 pF	9 to 17 pF	
Probe readout	Yes	Yes	Yes	
Cable length	1.5 m	1.5 m	1.5 m	

	N2862B,41A/ N2863B,42A	N2889A	N2890A/N2843A	N2873A/N2894A	N2853A	N2840A
Bandwidth	150 MHz/ 300 MHz	350 MHz (at 10:1), 10 MHz (at 1:1)	500 MHz	500 /700 MHz	350 MHz	50 MHz
Risetime (calculated)	< 2.33 ns/ < 1.16 ns	<1 ns (at 10:1), < 35 ns (at 1:1)	< 700 ps	< 700 ps/ < 500 ps	< 1 ns	< 7 ns
Attenuation ratio	10:1	1:1/10:1 switchable	10:1	10:1	10:1	10: 1
Input resistance	10 ΜΩ	10 MΩ (at 10:1) 1 MΩ (at 1:1)	10 ΜΩ	10 ΜΩ	10 ΜΩ	10 ΜΩ
Input capacitance	Approx 11 pF	Approx 11 pF (at 10:1), 60 pF (at 1:1)	Approx 11 pF	Approx 9.5 pF	Approx 11 pF	Approx 11 pF
Maximum input	300 V	300 V CAT I/II	300 V	400 V CAT I,	300 V	300 V
(dc + peak ac)	CAT I/II	(at 10:1), 150 V CAT I/ II (at 1:1)	CAT I/II	300 V CAT II	CAT I/II	CAT I/II
Compensation range	5 to 30 pF	5 to 30 pF (at 10:1)	5 to 30 pF	10 to 25 pF	5 to 30 pF	5 to 30 pF
Probe readout	Yes	No	Yes	Yes	Yes	No
Cable length	1.2 m	1.3 m	1.3 m	1.2 m	2 m	1.2 m

Note: 700 MHz BW only available on DSOX/MSOX 4000 X-Series oscilloscopes with 1 GHz or 1.5 GHz bandwidth models.

	N2142A	N2140A	
Bandwiidth	75 MHz at 10:1	200 MHz at 10:1	
	6 MHz at 1:1	6 MHz at 1:1	
Risetime (calculated)	4.66 nsec at 10:1	1.75 nsec at 10:1	
	58.3 nsec at 1:1	58.3 nsec at 1:1	
Attenuation ratio	1:1/10:1 switchable	1:1/10:1 switchable	
Input resistance	10 MΩ at 10:1	10 MΩ at 10:1	
	1 MΩ at 1:1	1 MΩ at 1:1	
Input capacitance	_15 pF at 10:1	15 pF at 10:1	
	100 pF at 1:1	100 pF at 1:1	
Maximum input (dc + peak ac)	300 Vrms CAT II at 10:1	300 Vrms CAT II at 10:1	
	150 Vrms CAT II at 1:1	150 Vrms CAT II at 1:1	
Compensation range	15 pF to 40 pF	15 pF to 40 pF	
Probe readout	No	No	
Cable length	120 cm	120 cm	



# Extreme Temperature Passive Probe

### Features and specifications

- Wide operating temperature range of –40 to +85 °C for extreme temperature environmental chamber testing
- 400 MHz bandwidth (-3 dB)
- High impedance (10 M $\Omega$  at DC) input
- Wide input range: 1 kV CAT II, 600 V CAT III
- Includes hook tip adapters (x2), ground leads (x2) and spring ground tip (x1)

The N7007A 400 MHz passive probe is a low-cost, high impedance passive probe with rugged probe tips for environmental chamber testing from –40 to +85 °C. Its large input impedance (10 M $\Omega$  at DC) and wide input voltage range (1,000 Vdc + peak AC CATII) makes the probe ideal for a broad range of general purpose extreme temperature applications.



	N7007A
Bandwidth	400 MHz (with spring ground), 70 MHz (with ground lead)
Attenuation ratio	10:1
Input impedance (at DC)	10 M $\Omega$ /15.5 pF (when terminated into 1 M $\Omega$ )
Oscilloscope compensation range	6 to 18 pF
Operating temperature range	−40 to +85 °C
Operating humidity range	< 90% at 40 °C
Cable length	2 m
Max input range	1 kV CAT II, 600 V CAT III



N7007A	10:1 400 MHz extreme temperature passive probe
N7006A	Spring ground for N7007A
N7008A	Hook tip adapter for N7007A
N7009A	Ground lead for N7007A



N7007A Extreme temperature passive probe



N7006A spring ground



N7008A hook tip adapter



N7009A ground lead



# High-voltage Passive Probes

- Ideal for measuring up to 4 kV
- Up to 500 MHz bandwidth
- 100:1 attenuation

## 10076C high-voltage probe

The Keysight 10076C 4 kV 100:1 passive probe gives you the voltage and bandwidth you need for making high-voltage measurements. Its compact design makes it easier to probe today's small power electronics components and its rugged construction means it can withstand rough handling without breaking.

#### Characteristics 10076C

Bandwidth	500 MHz (-3 dB)
Risetime (calculated)	< 0.7 ns
Attenuation ratio	100:1
Input resistance	66.7 M $\Omega$ (when terminated into 1 M $\Omega$ )
Input capacitance	Approx 3 pF
Maximum input	4000 Vpk
Compensation	6 to 20 pF range
Probe readout	Yes
Cable length	1.8 m



10076C passive probe



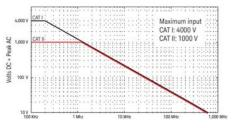
N2789A spring ground clip for 10076B/C

### Ordering information for Keysight high-voltage probes

10076C	High-voltage probe: includes one retractable hook tip, one ground-bayonet, one IC
	probing tip, one alligator ground lead, one spring ground tip and a compensation
	screwdriver
10077A	Accessory kit for 10076A/C: includes one retractable
	pincher tip, one ground lead, one insulation cap, two measuring pins, and two
	colored tags
N2789A	Spring ground tip for 10076B/C



10077A accessory kit for 10076A/B



10076C derating curve



#### InfiniiMax Active Probes and Accessories


# 1130B-34B InfiniiMax highperformance active probe system

- 1.5 to 7 GHz InfiniiMax probe system
- InfiniiMax probe amplifier supports both differential- and single-ended measurements for a more costeffective solution
- Unrivaled InfiniiMax probing accessories support browsing, solder-in, and socketed use models at the maximum performance available
- Compatible with 3000 X/T-,
   4000 X-, 6000 X-, 5000, 6000, and
   7000 Series oscilloscopes (except for 6000 Series 100-MHz models)

The InfiniiMax 1130B Series probe amplifier is a perfect complement to the InfiniiVision 1 GHz or higher bandwidth models. Its bandwidth, extremely low input capacitance (0.32 pF), high common mode rejection, and patented resistor probe tip technology provide ultra low loading of the DUT and superior signal fidelity. Keysight's innovative InfiniiMax 1130B Series differential probe is the easiest-to-use, highest performance probing system available for high-speed digital design, and represents a new industry standard for accuracy, flexibility, and reliability. Designers can achieve full system bandwidth in conjunction with InfiniiVision Series oscilloscopes even when manually browsing with the probe or making hands-off measurements.

Optional solder-in probe heads and solder-in sockets, as well as browser configuration provide full bandwidth at the probe tip.

Operating characteristics			
Probe bandwidth (-3 dB)	1134B: > 7 GHz		
	1132B: > 5 GHz		
	1131B: > 3.5 GHz		
	1130B: > 1.5 GHz		
Rise and fall time (10 to 90%)	1134B: 60 ps		
	1132B: 86 ps		
	1131B: 100 ps		
	1130B: 233 ps		
Input capacitance	Cm = 0.1 pF Cm is between tips		
	Cg = 0.34 pF Cg is ground for each tip		
	Cdiff = 0.27 pF differential mode capacitance = Cm + Cg/2		
	Cse = 0.44 pF single-ended mode capacitance = Cm + Cg		
Input resistance	Differential mode resistance = $50 \text{ k}\Omega \pm 2\%$		
	Single-ended mode resistance = 25 k $\Omega$ ± 2%		
Input dynamic range	± 2.5 V		
Input common mode range	± 6.75 Vdc to 100 Hz; ± 1.25 V > 100 Hz		
Maximum signal slew rate	18 V/ns when probing a single-ended signal		
	30 V/ns when probing a differential signal		
DC attenuation	10:1 ± 3% before calibration on oscilloscope		
	10:1 ± 1% after calibration on oscilloscope		
Offset range	± 12.0 V when probing single-ended signal		
Maximum input voltage	30 Vpeak, CAT I		
ESD tolerance	$>$ 8 kV from 100 pF, 300 $\Omega$ HBM		
Maximum number of probes	2		
supported by 3000 X/T-/			
5000/6000/7000 Series			
Maximum number of probes	4		
supported by 4000 X- and 6000			
X-Series			



Keysight 1130B InfiniiMax probe offers you the highest performance available for measuring differential and single-ended signals




# InfiniiMax Active Probes and Accessories (Continued)


## 1130B-34B InfiniiMax high-performance active probe system

Ordering information for Keysight InfiniiMax 1130B Series probe and accessories

Ordering iniorna	tion for Reysight infilliliviax from belies probe and accessories
Probe amplifier	
1130B	1.5 GHz InfiniiMax probe amplifier (order one or more probe heads or connectivity kits per amplifier)
1131B	3.5 GHz InfiniiMax probe amplifier (order one or more probe heads or connectivity kits per amplifier)
1132B	5 GHz InfiniiMax probe amplifier (order one or more probe heads or connectivity kits per amplifier)
1134B	7 GHz InfiniiMax probe amplifier (order one or more probe heads or connectivity kits per amplifier)
Connectivity kits	
E2669B	InfiniiMax connectivity kit for differential/single-ended measurements
E2668B	InfiniiMax connectivity kit for single-ended measurements
Individual probe heads	
E2675B	InfiniiMax differential browser probe head and accessories
E2676B	InfiniiMax single-ended browser probe head and accessories
E2677B	InfiniiMax differential solder-in probe head and accessories
E2678B	InfiniiMax single-ended/differential socketed probe head and accessories
E2679B	InfiniiMax single-ended socketed probe head and accessories
N2851A	QuickTip probe head for InfiniiMax I/II probe amp
N2849A	QuickTip tips for N2851A
N5380B	InfiniiMax II differential SMA head
N5425B/N5426A	12-GHz differential ZIF solder-in probe head and ZIF probe tips
N5451A	InfiniiMax long-wire ZIF probe tips (for use with N5425B ZIF probe head)
N5450B	InfiniiMax extreme temperature extension cable (that allows for probing in environments from -55 to +150 °C)
N2880A	InfiniiMax in-line attenuator kit (pairs of 6 dB, 12 dB and 20 dB attenuator in a kit)
N2881A	InfiniiMax DC blocking caps (a pair of 30 Vdc blocking cap)







InfiniiMax solder-in probe head with long wires

InfiniiMax ZIF tip soldered on board

InfiniiMax browser head

For more comprehensive information about the 1130B InfiniiMax probe amplifier and its accessories, refer to the Keysight Infiniium Osclloscope Probes, Accessories, and Options data sheet with Keysight literature number 5968-7141EN.



#### InfiniiMode Active Probes and Accessories

#### N2750A-52A InfiniiMode probe

- 1.5 to 6 GHz bandwidth
- Dual attenuation ratio (2:1/10:1)
- InfiniiMode probing for making differential, single-ended and common mode measurements with a single probe
- Built-in quick action scope control for quick access to a variety of scope functions
- Built-in headlight
- Includes solder-in, browser, and socketed tips standard
- AutoProbe interface for auto configuration and probe power



The N2750A Series InfiniiMode differential probe is a new generation of low-cost, differential active probe compatible with InfiniiVision 3000 X-, 4000 X-, 6000 X-Series and Infiniium oscilloscope's AutoProbe interface.

#### Measurement versatility

The N2750A Series InfiniiMode probe offer 2:1 and 10:1 dual attenuation settings, allowing them to be used for a broad range of applications. Dual attenuation range is automatically configured depending on the size of the input signal.

The new differential probe has an input resistance of 200 k $\Omega$  (differential) or 100 k $\Omega$  (each input to ground), and an extremely low input capacitance of 700 fF to minimize circuit loading.

This, accompanied with superior signal fidelity, makes these probes useful for most digital design and debug applications. And with their wide dynamic range (10 Vpp) and offset range (± 15 V), these probes can be used in a wide variety of analog signal measurements as well.

#### InfiniiMode usability

The N2750A comes with new InfiniiMode operation modes. The InfiniiMode allows convenient measurements of differential, single-ended, and common mode signals with a single probe tip without reconnecting the probe to change the connection. The N2750A probe's InfiniiMode provides the following modes of operation.

- A B (differential),
- A ground (single-ended A)
- - B ground (single-ended B)
- - (A+B)/2 ground (common mode)

#### Quick action scope control

The N2750A Series InfiniiMode probe provides convenient and quick access to various functions on the scope. You often have a need to control the scope while you hold a probe in your hand. With the quick action scope control feature built into the probe, you can turn the built-in headlight of the probe on and off, or control some frequently used scope functions such as RUN/STOP, auto scale, quick print, and quick save with only a button press on the probe. Get control of your most needed function with a push of the quick action control button on the probe.

Flexibility in probe use models is also a vital necessity. The probes come standard with three different types of exchangeable probe tips that allow for easy connections to the circuit under test. These probe tips enable you to access multiple signals on anything from header connectors to hard-to-reach, high-density circuitry. The probes are equipped with a white LED headlight to illuminate the circuit under test which will help you see where you are probing.

This probe is compatible with InfiniiVision 3000 X-Series with software ver. 2.2 or above, 4000 X-Series with software ver. 3.01 or above, and 6000 X-Series with software ver. 6.00.

### Ordering information for InfiniiMode probes and accessories

N2750A	1.5 GHz InfiniiMode differential
	probe
N2751A	3.5 GHz InfiniiMode differential
	probe
N2752A	6 GHz InfiniiMode differential probe
N2776A	Differential browser tips (qty 3)
N2777A	InfiniiMode solder-in tips (qty 3)
N2778A	InfiniiMode socketed tips (qty 3)
N4822A	Socketed tip for USB/Ethernet
	application fixtures (qty 1)

Each probe includes two solder-in tips, two socketed tips and two browser tips.




# InfiniiMode Active Probes and Accessories (Continued)

## Characteristics and specifications for N2750A Series InfiniiMode probes

Model number	N2750A	N2751A	N2752A
Probe bandwidth 1 (-3 dB)	1.5 GHz	3.5 GHz	6 GHz
Rise time, probe only (10 to 90%)	233 ps	100 ps	58.3 ps
Input resistance (at DC) <sup>1</sup>	200 kΩ $\pm$ 2% (differential mode)		
	100 kΩ ± 2% (single-ended mode)		
	$50 \text{ k}\Omega \pm 2\%$ (common mode)		
Input capacitance	700 fF (with browser)		
Attenuation ratio (at DC)	2:1 / 10:1		
Input dynamic range	± 1 V, 2 Vpp (at 2:1) / ± 5 V, 10 Vpp (at 10:1)		
Input common mode range	± 15 V (from DC to 100 Hz), ± 2.5 V (for >100 Hz) <sup>3</sup>		
Offset range	± 15 V		
Offset accuracy <sup>2</sup>	< 3%		
Maximum non-destructive input voltage	± 30 V (DC + peak AC)		
Maximum number of probes supported by 3000 X-Series	1		
Maximum number of probes supported by 4000 X-, 6000	d by 4000 X-, 6000 4		
X-Series			

- Denotes warranted electrical specifications at 2:1 attenuation mode after 20 minute warm-up. All others are typical. When calibrated on the oscilloscope, these characteristics are determined by the oscilloscope characteristics.
- Assumes symmetric differential signals.







N2750A with browser tip

N2750A with socketed tip

N2750A with solder-in tip

For more information about the N2750A Series InfiniiMode probes, refer to the data sheet with the Keysight literature number, 5991-0560EN.



# High-voltage Differential Active Probes

- 25 to 800 MHz bandwidth
- High common mode rejection ratio
- Measure up to 1,400 V CAT II and 7 kV CAT I

#### N2790A/91A and N2891A high voltage differential probes

Oscilloscope users often need to make floating measurements where neither point of the measurement is at earth ground. Use N2790A, N2791A, or N2891A high voltage differential probes to make safe and accurate floating measurements with an oscilloscope. The N2790A, N2791A, and N2891A high voltage differential probes allow conventional earth-grounded Keysight oscilloscopes to be used for floating signal measurements.

Each probe offers user-selectable attenuation settings that makes it highly versatile, allowing it to be used for a broad range of applications. The probe comes with probe tip accessories for use with small and large components in tight spaces.

The N2791A and N2891A are compatible with any oscilloscope with 1 M $\Omega$  BNC input. The N2791A and N2891A probe power is supplied by included 4x AA batteries or USB host port of the scope or PC via a supplied USB power cable. The N2790A is compatible with the Keysight's AutoProbe interface where the probe power is supplied by the Keysight oscilloscope's probe interface.

	N2790A	N2791A	N2891A
Bandwidth	100 MHz	25 MHz	70 MHz
Risetime	3.5 ns	14 ns	5 ns
Attenuation ratio	50:1 / 500:1	10:1 / 100:1	100:1 / 1000:1
CMRR	-80 dB at 50/60 Hz	-80 dB at 50/60 Hz	-80 dB at 50/60 Hz
	-50 dB at 1 kHz	-40 dB at 1 MHz	-60 dB at 20 kHz
	-50 dB at 1 MHz		
Input impedance	8 MΩ / 3.5 pF	8 MΩ / 8 pF	100 MΩ / 5 pF
(between inputs)			
Max input voltage to	± 1000 V (CAT II)	± 700 V at 100:1	± 7000 V at 1000:1
ground	± 600 V (CAT III)	± 70 V at 10:1	± 700 V at 100:1
Max input voltage	± 1400 V at 500:1	± 700 V at 100:1	± 7000 V at 1000:1
between two inputs	± 140 V at 50:1	± 70 V at 10:1	± 700 V at 100:1
Max number of probes	4	4	4
supported by 3000			
X-/4000 X-/6000 X-/			
5000/6000/7000 Series			



# High-voltage Differential Active Probes (Continued)

#### N7013A extreme temperature extension cable kit

The N7013A is a 70-cm long extreme temperature extension cable kit compatible with four of Keysight's medium- and high-voltage differential active probes, including the N2790A, N2791A, N2792A, and N2818A. These probes are typically used in power supply testing applications, as well as testing automotive differential buses including CAN, CAN FD, and FlexRay. With the N7013A extension kit, the main body of the temperature-sensitive differential active probe can be placed outside of the environmental chamber, while the extension kit (70-cm long cable pair) and connection adapters can be extended into the environmental chamber under extreme-temperature conditions ranging from -40 to +85 °C.

#### The N7013A kit includes:

- 1 pair of extreme-temperature differential extension cables
- 1 pair of extreme-temperature hook tip adapters
- 1 pair of extreme-temperature banana-to-socketed tip adapters for connecting to 0.025" square pins

The N7014A accessory includes: 1 pair of banana-to-socketed tip adapters

Key characteristics	
Temperature range	−40 to +85 °C
Cable length	70 cm
Derated bandwidth N2818A, N2792A, N2790A	70 MHz
Derated bandwidth with N2791A	25 MHz





N7007A extreme temperature passive probe



# High-voltage Differential Active Probes (Continued)

#### N2804A/N2805A high-voltage, high-speed differential probes

The N2804A and N2805A differential probes provide the superior general-purpose differential signal measurements that are required for high-speed power measurements such as measuring characteristics of switching power devices, DC-DC converters or class D amplifiers, vehicle bus measurements, and high-speed digital system designs.

The N2804A 300-MHz differential probe offers 100:1 attenuation ratio, allowing it to be used adequately for high voltage signal measurements. The differential probe has a differential input resistance of 4 M $\Omega$  and low input capacitance of 4 pF to minimize circuit loading. The probe comes with a pair of extension leads (30 cm long) with a damping resistor built-in to damp out the in-band resonance and provide flat frequency response even while using the extension leads and probe tip accessories.

The N2805A is a 200-MHz differential probe designed to provide superior differential signal measurements with a long cable length (5 m), making it ideal in an environment where extended cable length is required. This probe comes with an extensive set of probe tip accessories for use with small and large components in tight spaces.

	NOOO / A	NOOFA	
	N2804A	N2805A	
Bandwidth	300 MHz (without extension leads)	200 MHz	
	120 MHz (with extension leads)		
Attenuation ratio	100:1	50:1	
CMRR	-80 dB at 50/60 Hz	–75 dB at 50/60 Hz	
	–75 dB at 1 MHz	-80 dB at 1 MHz	
Input impedance	4 MΩ // 4 pF	4 MΩ // 4 pF	
(between inputs)			
Max input voltage	± 300 V (DC+ peak AC) and	± 200 V (DC+ peak AC) and	
(between two inputs)	± 200 Vrms	± 200 Vrms CAT II	
Max input voltage	± 300 V (DC+ peak AC) and	± 500 V (DC+ peak AC) and	
	± 200 Vrms CATII	± 500 Vrms CAT I	
	± 1000 V (DC+ peak AC) and	± 300 V (DC+ peak AC) and	
	± 1000 Vrms CATI	± 200 Vrms CATII	
Cable length	1.2 m	5 m	
Max number of probes	4	4	
supported by InfiniiVision			
Series			
Compatible InfiniiVision	6000X Series, 4000X Series with software ver. 4.0 or higher, 3000X		
oscilloscopes	Series with software ver. 2.38 or higher		

For more information about the N7020A power rail probe, refer to the Keysight data sheet with the publication number 5992-0141EN.



N2804A 300 MHz differential probe



N2805A 200 MHz differential probe



# High-voltage Differential Active Probes (Continued)

# N2792A/N2818A 200-MHz and N2793A/N2819A 800-MHz general-purpose differential probe

The N2792A/N2818A 200-MHz and N2793A/N2819A 800-MHz differential probes provide the superior general-purpose differential signal measurements required for today's high-speed power measurements, vehicle bus measurements, and digital system designs.

The N2792A/N2818A and N2793A/N2819A probes offer a 10:1 attenuation setting, high input resistance, and low input capacitance to minimize circuit loading.

The N2792A/93A are compatible with any oscilloscope with  $50\,\Omega$  BNC input. The probe can be powered by any USB port on a scope or computer, or by a 9 V battery. The N2818A/19A are the AutoProbe interface versions of the N2792A/93A. They are compatible with the InfiniiVision 3000 X-, 4000 X- and 6000 X-Series only.

# Characteristics for N2792A/N2818A and N2793A/N2819A differential probes

	N2792A/N2818A	N2793A/N2819A
Bandwidth	200 MHz	800 MHz
Risetime	1.75 ns	437 ps
Attenuation ratio	10:1	10:1
CMRR	-80 dB at 50/60 Hz	-60 dB at 50/60 Hz
	-50 dB at 10 MHz	–15 dB at 500 MHz
Input impedance (between inputs)	1 MΩ // 3.5 pF	200 kΩ // 1 pF
Max input voltage to ground	± 60 V	± 40 V
Max input voltage between two inputs	± 20 V	± 15 V
Max number of probes supported by	4	4
InfiniiVision Series		

# Ordering information for Keysight high voltage differential probes, power supplies and accessories

N2790A	100-MHz, 1.4 kV differential probe with AutoProbe interface
N2791A	25-MHz, 700-V differential probe
N2792A	200-MHz, 20-V differential probe
N2818A	200-MHz, 20-V differential probe with AutoProbe interface
N2793A	800-MHz, 15-V differential probe
N2819A	800-MHz, 15-V differential probe with AutoProbe interface
N2891A	70-MHz, 7,000-V differential probe
N4853A	Variable pitch browser for N2793A/N2819A, qty 2
N4854A	DC blocking capacitor for N2793A/N2819A, qty 2
N2804A	300 MHz high voltage differential probe
N2805A	200 MHz high voltage differential probe with extended cable length
N2816A	Probe tip accessory kit for N2804A including 2 alligator clips, 2 pincer clips, and
	2 extension leads (30 cm)
N2817A	Probe tip accessory kit for N2805A including 2 alligator clips, 2 hook clips, 2 pincer
	clips, and 2 browser tips
N7013A	Extreme temperature extension cable kit for N2790A, N2791A, N2792A, and N2818A
	·



N2790A 100-MHz, 1.4-kV differential probe with AutoProbe interface



N2791A 25-MHz, 700-V differential probe



N2792A 200-MHz, 20-V differential probe



N2793A 800-MHz, 15-V differential probe



# Single-ended Active Probes

# N2795A/96A/97A low-cost single-ended active voltage



- High resistance (1  $M\Omega$ ) and low capacitance (1 pF) input for low loading
- Wide input dynamic range (± 8 V) and offset range (± 12 V for N2796A/97A, ± 8 V for N2795A)
- Built-in headlight
- Direct connection to AutoProbe interface (no power supply required)
- N2797A for extreme temperature environmental chamber testing at -40 to +85 °C

The N2795A/96A are a new generation of low-cost, 1 to 2 GHz single-ended active probes with the AutoProbe interface (compatible with Keysight's InfiniiVision and Infiniium family of oscilloscopes). These probes integrate many of the characteristics needed for today's general-purpose, high-speed probingespecially in digital system design, component design/characterization, and educational research applications. Its 1 M $\Omega$  input resistance and extremely low input capacitance (1 pF) provide ultra low loading of the DUT. This, accompanied with superior signal fidelity, makes these probes useful for most of today's digital logic voltages. Testing devices over extreme temperature ranges is quite common these days. The N2797A 1.5 GHz single-ended active probe is the industry's first low-cost high input impedance active probe with rugged probe tips for environmental chamber testing of ICs and devices. It gives the ability to probe signals at drastic temperature swings ranging from -40 to +85 °C. The probe provides a 2 m long cable. Order N2798A for re-ordering accessories.

The N2795A/96A/97A are equipped with a white LED headlight to illuminate the circuit under test. The probes are powered directly by the InfiniiVision and Infiniium Autoprobe interface, eliminating the need for an additional power supply. The probes also come with a number of accessories that allow for easy connections to the circuit under test.



Model number	N2795A	N2796A	N2797A
Probe bandwidth 1 (-3 dB)	1 GHz	2 GHz	1.5 GHz
Risetime	350 ps	175 ps	233 psec
System bandwidth	500/600 MHz with Keysight's 500/600 MHz InfiniiVision/Infiniium, 1 GHz with 1 GHz InfiniiVision 3000 X, 4000 X	1 GHz with Keysight InfiniiVision/Infiniiu Keysight's 1.5 GHz I 4000 X, 6000 X	m, 1.5 GHz with
Attenuation ratio (at dc)	10:1 ± 0.5%		
Input dynamic range	-8 to +8 V (DC or peak AC)		
Non-destructive input voltage	–20 to +20 V		
Offset range	± 8 V	± 12 V	
DC offset error (output zero)	± 1 mV		
Low frequency accuracy	0.5% at 70 Hz, 1 Vpp		
Input resistance 1	1 ΜΩ		
Input capacitance	1 pF		
Output impedance	50 Ω		
Max number of probes supported by InfiniiVision 3000 X-/5000/6000/7000 Series <sup>2</sup>	2		
Max number of probes supported by InfiniiVision 4000X, 6000X	4		

- 1. Denotes warranted electrical specifications after 20 minute warm-up, all others are typical.
- 2. The N2797A is compatible with 3000 X/T-, 4000 X- and 6000 X-Series only.

#### Replacement accessories

N4839A	Dual lead socketed adapter, 6 cm, qty 2
N4840A	Dual lead solder-in adapter, 5 cm, qty 2
N4841A	Dual lead socketed adapter, 9 cm, qty 2
N4842A	Dual pin PCB header, qty 2
N4843A	Solderable tips, qty 10
N4844A	Right angle ground lead, 5 cm, qty 2
N4845A	Ground blade, qty 2
N4846A	Offset ground, qty 2





For more information about N2795A/96A/97A active probe, refer to the Keysight N2795A/96A/97A active probe data sheet, literature number 5990-6480EN



# Single-ended Active Probes (Continued)

#### N7020A power rail probe

- 2-GHz single-ended active probe for power rail noise measurement
- 1:1 attenuation ratio ensures low noise signal measurement
- $-\pm24$  V of probe offset range enables effective elimination of DC component of a power supply.

The N7020A power rail probe is a low noise, large offset range oscilloscope probe that enables users to measure small signals riding on top of DC power rails.

- Low noise: The N7020A power rail probe is a 1:1 attenuation ratio active probe. As
  a general rule, the higher a probes attenuation ratio, the nosier the signal will be on
  the oscilloscope.
- Large offset range: The N7020A power rail probe provides ± 24 V of probe offset.
   This enables users to center the signal on screen while placing the oscilloscope at its maximum vertical sensitivity and zoom in on the signal.
- Low DC loading: The N7020A power rail probe has 50 k $\Omega$  input impedance at DC, minimizing the probe's DC loading of the power rail.
- Large input dynamic range: The N7020A power rail probe's ± 850 mV input dynamic range means that users can measure up to ± 850 mV deviations of their DC supplies. This is very useful for measuring programmable supplies like those used in microcontroller power saving modes.
- Supporting three connection options pigtail solder head (2 GHz), SMA (2 GHz), and browser (350 MHz).

Characteristics and anacifications	
Characteristics and specifications	
Probe bandwidth (-3 dB)	2 GHz
Attenuation ratio	1:1
Offset range	± 24 V
Input impedance at DC	50 kΩ
at > 1 MHz	50 Ω
Input dynamic range	± 850 mV
Probe noise	10% of oscilloscope noise
Included accessories	N7021A coaxial probe head (qty. 3), N7022A SMA main cable,
	N7023A browser kit
Max number of probes supported	4
by InfiniiVision	
Compatible InfiniiVision	3000X/T-Series with software ver. 2.38 or higher
oscilloscopes 4000 X-Series with software rev. 4.0 or higher	
	6000 X-Series with software rev. 6.10 or higher

For more information about the N7020A power rail probe, refer to the Keysight data sheet with the publication number 5992-0141EN.



N7020A power rail probe



N7023A browser kit (now included in the N7020A or orderable separately)





# Mixed Signal Oscilloscope Logic Probes

- Compatible with all 40-pin logic probes
- Flying leads offer flexibility and convenience

# MSO probes offer great value and performance

These logic probes for the InfiniiVision mixed signal oscilloscopes (MSOs) are the same ones used with Keysight industry- leading high-performance logic analyzers. This means we can offer the best performance, great value, and access to the industry's broadest range of logic probing accessories.

The N2756A 4 x 4 signal logic probes are divided into four sets of four channels so you can probe pins that are far apart and work conveniently with only one set if that's all you require. For optimal signal fidelity, connect ground at each logic probe, in addition to taking a common ground to all four signals via a separate ground connector on the probe pod. The N2756A probe is included with 3000, 4000, and 6000 X-Series MSOs.

The N2755A is an 8-channel MSO logic probe designed to work with the 2000 X-Series MSOs.

# Characteristics for Keysight 54620-68701, N6450-60001, N6459-60001 logic probes

	0 1
Input impedance	100 kΩ
Input capacitance	8 pF

The 01650-61607 is the 40-pin (F) to 40-pin (F) logic probe cable for Keysight's InfiniiVision and 54600 Series MSOs. This cable gives the MSO the standard 40-pin female input connector that many Keysight logic analyzers have. With this cable, a user can connect a wide variety of logic analyzer probes such as Mictor, Samtec, and Soft Touch probes.

# Characteristics for Keysight 01650-61607 logic probe

Input impedance	100 kΩ	
Input capacitance	12 pF	




01650-61607 logic probe

#### Ordering information for Keysight logic probes

	<u> </u>
N2756A	16 ch 4 x 4 MSO cable kit
	for 3000, 4000, and 6000
	X Series MSO. Includes
	18 grabbers, 5 right angle
	grounds, and 5 ground
	extension leads
N2755A	8 ch 2 x 4 MSO cable kit
	for 2000 X Series MSO.
	Includes 9 grabbers, 3 right
	angle grounds, and 3 ground
	extension leads
01650-61607	40-pin (F) to 40-pin (F) logic
	probe cable





N2755A 8-ch MSO cable kit



# Mixed Signal Oscilloscope Logic Probes (Continued)

The InfiniiVision MSO digital channels were designed to be compatible with a wide variety of probing accessories developed over 20 years for logic analyzers. There is a good chance that the logic analyzer accessories you already own work with your MSO. With the addition of an optional 40-pin cable, 01650-61607, the MSO accepts numerous logic analyzer accessories:

- E5346A 34-channel Mictor connector probe
- E5385A 34-channel Samtec connector
- E5383A 16-channel flying lead set
- 01650-63203 16-channel termination adaptor (also available as a bundle of both the termination adapter and the 40-pin cable with PN 10085-68701)
- E5404A 34-channel soft touch pro connectorless probe
- E5394A 34-channel soft touch connectorless probe
- E5396A 16-channel soft touch connectorless probe
- Any other accessory that connects to a logic analyzer via a 40-pin cable

For logic accessories of greater channel width than MSO digital channels (> 16 channels), there are two use models.


- Route up to 16 signals to the probe and do not use the additional probe channels.
- Route up to 32 signals to the probe and measure half of them at a time. Simply plug the 40-pin cable to the other side of the probe to see the other half of the signals.



E5396A 16-channel soft touch connectorless probe



E5346A 34-channel Mictor connector probe



E5385A 34-channel Samtec connector probe



# Clamp-on Current Probes

- Up to 150 MHz bandwidth and 500 Arms current measurement range
- Hybrid technology to measure ac and dc
- Compatible with 1  $M\Omega$  scope input

# Accurate current measurements without breaking the circuit

Compatible with any scope or voltage measuring instruments with BNC input, the 1146B and N2780B Series current probes offer accurate and reliable solutions for measuring dc and ac currents. The probes use a hybrid technology that includes a Hall effect sensor that senses the dc current, and a current transformer that senses the ac current, making it unnecessary to make an electrical connection to the circuit.

#### 1146B 100 kHz current probe

The 1146B ac/dc current probe provides accurate display and measurement of currents from 100 mA to 100 Arms, dc to 100 kHz, without breaking into the circuit. A battery level indicator and overload indicator help ensure proper readings. It connects directly to the scope through a 2-m coaxial cable with an insulated BNC.



1147B 50-MHz current probe with AutoProbe interface



1146B 100-kHz current probe

### 1147B/N2893A/N7026A 50-MHz/100-MHz/150-MHz current probe with AutoProbe interface

The 1147B/N2893A/N7026A have wide bandwidth ranges, from DC to 50-MHz/100-MHz/150-MHz. The probes offer flat frequency response across the entire bandwidth range, low noise (2.5 mArms for 1147B/N2893A, 250  $\mu$ Arms for N7026A) and low circuit insertion loss.

These three current probes are compatible with the AutoProbe interface, which completely configures the oscilloscope for the probe. AutoProbe can be found on the InfiniiVision 3000T X-, 4000 X-, and 6000 X-Series. Probe power is provided by the scope. The N2893A and N7026A uniquely provide auto demagnetization and offset elimination feature when used in conjunction with InfiniiVision or Infiniium oscilloscopes.

### N2780B/81B/82B/83B/83L 2-MHz/10-MHz/50-MHz/100-MHz current probes

The N2780B Series current probes are high bandwidth, active current probes, featuring flat bandwidth, low noise (2.5 mArms) and low circuit insertion loss. In conjunction with the power supply (model N2779A), these probes can be used with any oscilloscope having a high-impedance BNC input. The companion power supply N2779A (3 x 12 Vdc output) lets you connect up to any three N2780B-83B current probes to a single power supply.

The N2783L 80 MHz current probe offers a 5-m long cable, which allows you to reach DUTs over long distances very easily. Other than the bandwidth performance, the N2783A and N2783L have the same electrical performance. The N2783L also requires the N2779A power supply to power the probe.



N2893A 100-MHz current probe with AutoProbe interface



N2780B Series current probes with N2779A power supply



N7026A 150-MHz high sensitivity current probe with AutoProbe interface



# Clamp-on Current Probes (Continued)

### N7026A high sensitivity clampon current probe

#### 1 mA/div sensitivity

The N7026A is the Keysight's highest sensitivity clamp-on current probe. It has up to 5x lower noise than our other clamp-on current probes with 0.1V/A output voltage rate. This enables you to measure down to 1 mA/div with much higher accuracy. The N7026A, when used with an InfiniiVision or Infiniium oscilloscope, provides highly-accurate, low current waveforms for improved debug and analysis.

#### Wide input range

It also has a wide input range, up to 30 Arms or 40 Apk. To achieve the widest input range, you must use the external AC power adapter that comes with the probe. Without the external power adapter, you can achieve up to a 5 Arms or 5 Apeak input range. The oscilloscope will automatically synchronize with the corresponding power source when inserting or removing the AC adapter. In either case, a degauss operation will occur.

#### Degaussing made easy

For accurate measurement with a clamp-on current probe, degaussing and eliminating the offset error is critical. A degauss button is included in the design of this probe. One push of the button will perform a degauss operation. Pushing and holding the button for > 2 sec will perform a degauss and autozero the DC offset. Whenever you are using the degauss button, the current sensor should be locked with no current flowing. Alternatively, the same operation can be performed from the oscilloscope GUI.



Improved noise floor of the N7026A (yellow trace) over the N2893A (green trace)



N7026A current probe



# Clamp-on Current Probes (Continued)

# Characteristics of the 1146B current probe

Bandwidth <sup>1</sup>	dc to 100 kHz (-3 dB)
Current range 1	100 mV/A:100 mA to
	10 A peak
	10 mV/A:1 to 100 A
	peak
Output signal	1000 mV peak max
AC current accuracy 1	
Range	100 mV/A
	(50 mA to 10 A peak)
Accuracy	3% of reading ± 50 mA
Range	10 mV/A
-	(500 mA to 40 A peak)
Accuracy	4% of reading ± 50 mA
Range	10 mV/A
· ·	(40 A to 100 A peak)
Accuracy	(40 A to 100 A peak)
,	15% max at 100 A
Noise	Range 10 mV/A:
	480 μV
	Range 100 mV/A: 3 mV
Insertion impedance	0.01 Ω (50/60 Hz)
Maximum working	600 Vrms CAT II or
voltage	300 Vrms CAT III
Maximum common	600 Vrms CAT II or
mode voltage	300 Vrms CAT III
Influence of	< 0.2 mA/A AC
adjacent conductor	
Influence of	< 0.2 mA/A AC
conductor position	
Battery	9 V alkaline (NEDA
·	1604A, IEC 6LR61)
Low battery	Green LED on when
-	≤ 6.5 V
Battery life	55 hours typical
Duttory the	

Note: Reference conditions 23  $\pm$  5 °C, (73.4  $\pm$  41 °C) 20 to 75% relative humidity, dc to 1 kHz, probe zeroed, 1-minute warmup, batteries at 9 V + 0.1 V, external magnetic field < 40 A/m, no dc component, no external current carrying conductor, 1 M $\Omega$ /100 pF load, conductor centered in jaw.

 Characteristics marked with asterisks are specified performance. Others are typical characteristics.

### Characteristics of N2780B Series current probes

dc to 2 MHz (N2780B)
dc to 10 MHz (N2781B)
dc to 50 MHz (N2782B)
dc to 80 MHz (N2783L)
dc to 100 MHz
(N2783A)
500 A (N2780B)
150 A (N2781B)
30 A
(N2782B/83B/83L)
700 A peak (N2780B)
300 A peak (N2781B)
50 A peak
(N2782B/83B/83L)
300 V CAT I
(N2782B/83B/83L)
300 V CAT III, 600 V
CAT II (N2780B/81B)
0.01 V/A (N2780B/81B)
0.1 V/A
(N2782B/83B/83L)
± 1.0 % rdg ± 500 mA
(N2780B)
$\pm$ 1.0 % rdg $\pm$ 100 mA
(N2781B)
$\pm$ 1.0 % rdg $\pm$ 10 mA
(N2782B)
$\pm$ 1.0 % rdg $\pm$ 10 mA
(N2783B/83L)

# Ordering information for Keysight current probes

100-kHz current probe
50-MHz current probe with
AutoProbe interface
100-MHz current probe with
AutoProbe interface
150-MHz high sensitivity current
probe with AutoProbe interface
2-MHz current probe
10-MHz current probe
50-MHz current probe
80-MHz current probe with
5-m long cable
100-MHz current probe
3-channel power supply for
N2780B/81B/82B/83B/83L

For more information about the N2780B Series current probes, refer to the Keysight N2780B Series current probe data sheet, literature number 5989-6432EN.



# Clamp-on Current Probes (Continued)

# Characteristics of the 1147B/N2893A/N7026A current probes

	1147B/N2893A	N7026A	
Bandwidth (-3 dB)	DC to 50 MHz (1147B)	DC to 150 MHz	
	DC to 100 MHz (N2893A)	_	
Rise time (calculated, 10% to 90%)	7 nsec (Tr = 0.35/BW)	2.67 nsec (Tr = 0.4/BW)	
Maximum current (continuous)	15 Apeak, 15 ADC, 10 Arms	30 ADC, 30 Arms (with external power adapter)	
	30 Apeak, 30 ADC, 24 Arms (when one	5 ADC, 5 Arms (without external power adapter)	
	probe is used with InfiniiVision 3000XT,		
	5000/6000/7000 scope)		
Maximum peak current (non-continuous) (for	30 Apeak	40 Apeak (when using external AC power adapter)	
pulse-widths ≤ 10 μs)	32 Apeak (when one probe is used with	15 Apeak (without using external power adapter)	
	InfiniiVision 3000XT, 5000/6000/7000 scope)		
Output voltage rate	0.1 V/A	1 V/A and 0.2 V/A, automatically switched by the	
		oscilloscope	
Minimum oscilloscope vertical scale	10 mA/div	1 mA/div	
Amplitude accuracy	$\pm$ 1% rdg, $\pm$ 10 mA (DC or 45 to 66 Hz, rated	$\pm$ 1% rdg. $\pm$ 5 mA to 30 Arms (including calibration	
	current)	scale factor of oscilloscope measured at DC or 45	
		to 66 Hz)	
Noise	≤ 2.5 mArms (for 20 MHz bandwidth measuring	≤ 250 µArms (for 20 MHz bandwidth measuring	
	instrument)	instrument)	
Temperature coefficient for sensitivity	$\pm$ 2% or less (within a range of 0 to 40 °C or 32 to		
Effect of external magnetic fields	Equivalent to a maximum of 20 mA (in a DC to 60 Hz, 400 A/m magnetic field)		
Maximum rated power	3 VA (with rated current)		
Maximum input voltage	300 V CAT I		
Diameter of measurable conductors	5 mm dia. (0.2 in dia.)		
Probe interface	AutoProbe interface (1 $M\Omega$ terminated)		
Cable lengths	Appox. 1.5 m (59.0 in)		
Maximum number of probes supported	2 (3000XT, 5000/6000/7000)	2 (3000XT, 5000/6000/7000 without external	
		power adapter)	
	4 (4000X, 6000X)	4 (3000XT, 5000/6000/7000 with external power	
		adapter)	
		4 (4000X, 6000X)	



# N7040A/41A/42A Rogowski Coil AC Current Probes

- Easy-to-use clip-around coil enabling current measurement in confined space
- Measure AC current up to 3,000 Apk (with N7040A)
- Up to 30 MHz bandwidth (with N7041A/42A)

The N7040A Series Rogowski coil current probes are designed for measuring AC currents ranging from a few 100 milliamps to 3,000 A from 3 Hz to > 30 MHz.

The probes have a thin, lightweight, flexible and simple-to-use clip-around Rogowski coil that enables current measurement in the most difficult-to-reach parts and confined spaces of a circuit under test and can measure large AC current without increase in transducer size.

The N7040A Series is ideal for measuring AC current in the presence of large DC current and can be used to design, debug and troubleshoot power semiconductor circuits, power supplies, inverters and motor drives.

These probes come with an AC power adapter and 4x AA batteries to power the probe and can be used with any oscilloscope with 1 Mohm BNC interface.





	N7040A	N7041A	N7042A
HF bandwidth (-3 dB)	23 MHz	30 MHz	30 MHz
LF bandwidth (-3 dB)	3 Hz	12 Hz	9.2 Hz
Peak current (Apk)	3,000 Apk	600 Apk	300 Apk
Sensitivity	2 mV/A (500:1)	10 mV/A (100:1)	20 mV/A (50:1)
Max noise (mVpp)	8 mVpp	10 mVpp	15 mVpp
Droop (%/msec)	2.8%/msec	11%/msec	9%/msec
Peak di/dt (kA/usec)	80 kA/μsec	40 kA/μsec	20 kA/μsec
Absolute max peak di/dt (kA/µsec)	100 kA/μsec	100 kA/μsec	70 kA/μsec
Absolute max rms di/dt (kA/µsec)	1.2 kA/µsec	1.2 kA/µsec	1.2 kA/μsec
Accuracy	Calibrated to ± 0.2% of reading with	conductor central in the coil loop	
Variation in conductor position	± 2% of reading		
Linearity	0.05% of reading		
DC offset	± 3 mV max at 25 °C		
Temperature range	Coil and cable at $-40$ to $+125$ °C		
Coil voltage	5 kV peak	5 kV peak	1.2 kV peak
Coil length (circumference)	200 mm	100 mm	80 mm
Coil cross-section (diameter)	4.5 mm	4.5 mm	1.7 mm
Cable length	4 m (connecting cable coil to integrator box)	2.5 m (connecting cable coil to integrator box)	
Total cable length	4.5 m (4 m input cable + 0.5 m BNC cable to scope)	3 m (2.5 m input cable + 0.5 m BNC cable to scope)	
Probe output	Terminated into 1 MΩ BNC input of oscilloscope		
Probe power	4x AA batteries and AC power adapter (included)		



# High-sensitivity Current Probes

- Measure AC/DC currents as low as  $50 \,\mu\text{A}$
- Ideal for capturing and analyzing low level current flow in the DUT to characterize sub-circuits or measure current consumption of batterypowered devices or integrated circuits
- Simultaneous high- and low-gain views of the current waveform for more precise wide dynamic range measurement (with N2820A)

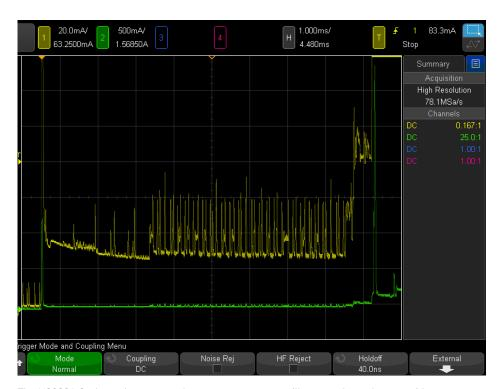
As modern battery-powered devices and integrated circuits become more green and energy efficient, there is a growing need to make high-sensitivity, low-level current measurements to ensure the current consumption of these devices is in acceptable limits. The N2820A high-sensitivity probe is engineered to make high-dynamic-range, high-sensitivity measurements to meet today's challenging current measurement needs.

The ultra-sensitive N2820A AC/DC current probe can support measurements from 50  $\mu\text{A}$  to 5 A on Keysight oscilloscopes. The N2820A interface uses a make-before-break (MBB) connector, allowing you to quickly probe multiple locations on your DUT without having to solder or unsolder the leads. The N2820A 2-channel current probe connects to two oscilloscope channels to provide simultaneous low-and high-gain views for wider dynamic range measurement, while the N2821A 1-channel current probe provides one user-selectable view at a time.

Use an area-under-the-curve measurement (Charge) on InfiniiVision oscilloscopes to easily calculate the integrated current consumptions over time in Ah.

The N2820A/21A high-sensitivity current probes are compatible with InfiniiVision 3000 X-, 4000 X- and 6000 X-Series oscilloscopes.





The N2820A 2-channel current probe connects to two oscilloscope channels to provide simultaneous low- and high-gain views for wider dynamic range measurement



# High-sensitivity Current Probes (Continued)

Probe characteristics and specification		
Bandwidth (-3 dB)	Zoom-out channel: DC to 3 MHz	
	Zoom-in channel: DC to 500 kHz	
Risetime (Tr = 0.35/bandwidth, 10 to 90%)	Zoom-out channel: < 0.116 μs	
	Zoom-in channel: < 0.7 μsec	
Minimum measurable current <sup>1</sup>	250 μA (with N2822A 20 mΩ, 500 mW)	
	50 μA (with N2824A 100 mΩ, 500 mW)	
	5 mA (with N2825A user-defined 1 mΩ, 500 mW)	
	50 μA (with N2825A user-defined 1 kΩ, 500 mW)	
Maximum measurable current	5 A (with N2822A 20 mΩ, 500 mW)	
	2.2 A (with N2824A 100 mΩ, 500 mW)	
	$_{2}$ 5 A $_{2}$ (with N2825A user-defined 1 m $\Omega$ , 500 mW)	
	1.2 mA $^2$ (with N2825A user-defined 1 k $\Omega$ , 500 mW)	
DC amplitude accuracy	± 3% or 10 μA (whichever is greater)	
Gain <sup>3</sup>	Zoom-in channel: 300 ± 3%	
	Zoom-out channel: 1.97 ± 3%	
Max input voltage	± 12 V	
Output impedance	1 ΜΩ	
Standard accessories	1 each 20 mΩ resistor sensor head	
	1 each 100 mΩ resistor sensor head	
	1 each user-defined resistor sensor head	
	5 each twisted leads (22 AWG) with sockets	
	5 each twisted leads (22 AWG) without sockets	
	5 each MBB headers	
	5 each MBB receptacles	
	1 each ground lead	
	1 each screw driver	
	1 each passive cable (with N2820A only)	
	1 each user guide manual (English)	
Compatible InfiniiVision oscilloscopes	InfiniiVision 3000 X-Series (with software version 2.30 or higher)	
	InfiniiVision 4000 X-Series (with software version 3.10 or higher)	
	InfiniiVision 6000 X-Series (with software version 6.00 or higher)	
Max number of probes supported by 3000 X-Series	Two N2820A probes using both pods or two N2821A probes	
Max number of probes supported by 4000 X-Series	Two N2820A probes using both pods, four N2820A probes using only the primary pod, or four N2821A probes	

- Vsupply is equal to 5 V, solder attached.
   Max current varies with max resistor power rating. The examples in the table assume 500 mW power rating.
   Denotes warrantied specification after 20-minute warm up. All others entries in the table are characteristics.

# Ordering information for Keysight current probes

Model numbers	Descriptions		
N2820A	High-sensitivity 2-ch current probe		
N2821A	High-sensitivity 1-ch current probe		
Replacement part numbers			
N2822A	$20 \text{ m}\Omega$ resistor tips		
N2824A	100 mΩ resistor tips		
N2825A	User-defined resistor tips		
N2826A	Replacement wires (15.5 cm, 22 AWG bare wires) (qty 5)		
N2827A	Passive cable (for N2820A secondary channel)		
N2828A	Replacement MBB (make before break) headers (qty 5)		
N2829A	Replacement MBB (make before break) receptacles and 15.5 cm, AWG 22 socketed wires (qty 5 each)		



# Wedge Probe Adapters

- Easy connection to surface mount
- Safe, with no chance of shorting
- Mechanically non-invasive contact
- 3-, 8-, and 16-signal versions
- Supports 0.5 and 0.65-mm
- TQFP and PQFP packages

#### Problem-free probing

The Keysight wedge probe adapter eliminates many of the frustrations associated with probing surface mount components. If you have ever accidentally shorted IC pins together, experienced electrical and/or mechanical problems with soldering small wires onto leads, or gotten frustrated juggling multiple probes while you are trying to operate your scope, the Wedge was designed with you in mind.

# Make the inaccessible accessible

When you use the Wedge, you do not have to worry about shorting IC pins together on a delicate component—or on an irreplaceable prototype. The Wedge is easy to insert and it stays put. There is no need to solder small wires onto leads. The Wedge is mechanically non-invasive, so you will not damage the legs of the IC. Instead, you will have easy access to hard—to-reach components.

### Electrical reliability

The Wedge makes two contact points with each leg of the IC. This redundant physical connection increases the electrical reliability of the connection. The Wedge's low capacitance and inductance provides superior performance to many other alternatives.

The Wedge probe adapter connects directly to 1145A/1155A active probes and the dual lead adapter provided with the 1160A-65A passive probe family and N2877A/N2879A accessory kits for use with N287xA Series passive probes.

#### IC clip kits

An inexpensive solution for probing fine-pitch ICs, the 10072A SMT kit includes 10 IC clips and 2 dual-lead adapters that connect the clips directly to 10070-family probes.

The 10075A 0.5-mm IC clip kit is ideal for connecting to ICs as fine as 0.5 mm. The clip body allows many clips to be mounted side-by-side. The kit includes four 0.5-mm IC clips and two dual-lead adapters that connect the IC clips directly to 10070-family probes.

# Keysight Wedge electrical characteristics

< 40 Vdc + peak ac	
0.5 A maximum	
2 pF typical (all except	
Keysight-E2643A/44A)	
4.33 pF typical at 1 MHz	
(Keysight-E2643A/44A)	
15 nH typical (all except	
Keysight E2643A/44A)	
37 nH typical at 1 MHz	
(Keysight E2642A/44A)	
-31 dB typical at 100 MHz	
(Keysight E2643A/44A)	
< 0.1 Ω	

#### Ordering information

E2613A	0.5 mm Wedge probe adapter,	
	3 signal, qty 1	
E2614A	0.5 mm Wedge probe adapter,	
	8 signal, qty 1	
E2643A	0.5 mm Wedge probe adapter,	
	16 signal, qty 1	
E2615A	0.65 mm Wedge probe adapter,	
	3 signal, qty 1	
E2616A	0.65 mm Wedge probe adapter,	
	8 signal, qty 1	
E2644A	0.65 mm Wedge probe adapter,	
	16 signal, qty 1	
10072A	SMT kit for 10070 probe family	
10075A	0.5 mm IC clip kit	





#### Miscellaneous Accessories

#### Testmobile

The sturdy Keysight 1180CZ Testmobile for use with 6000 Series oscilloscopes makes sharing your scope easy. Its large wheels make it easy to roll from place to place. For use with the Keysight 6000 Series scope, the 1180CZ Testmobile scope cart with the N2919A bracket provides convenient mobility and secure mounting of your scope.

# Specifications for the Keysight Testmobiles

1180CZ	
Total load	59 kg (130 lbs)
capacity	
Tilt tray	45.7 cm wide x 45.7 cm deep
	(18 in wide x 18 in deep)

#### Carrying cases

The Keysight N6457A soft carrying case makes transporting and shipping your 2000 X- and 3000 X-Series oscilloscope safe and simple. An oscilloscope and other accessories fit neatly inside the padded shell for shipment. For use with the 7000, 4000 X-, and 6000 X-Series, order N2733B soft carrying case.



N2760A soft carrying case for the 5000 Series



N2733B soft carrying case for 7000, 4000 X-, and 6000 X-Series

#### Rackmount kit

The Keysight N2916B rackmount kit positions your 5000 and 6000 Series scope in the center of the rack. Each kit includes a custom shelf with rails, six BNC pass-throughs and all necessary screws. For mounting the 7000 Series in the rack, order N2732A. For mounting all 2000 X- and 3000 X-Series in a rack, order N6456A. For mounting any 4000 X-Series in a rack, order N2763A. For mounting a 6000 X-Series in a rack, order the N2111A.

#### Ordering information

0.00	19 111101111461011		
1180CZ	Testmobile for 6000 Series		
N2919A	Bracket for 1180CZ Testmobile and		
	6000 Series scope		
N2917B	Hard carrying case for 5000 and		
	6000 Series		
N6457A	Soft carrying case for 2000 X- and		
	3000 X-Series		
N2733B	Soft carrying case for 7000, 4000		
	X- and 6000 X-Series		
N2760A	Soft carrying case for 5000 Series		
N2916B	Rackmount kit for 5000 and 6000		
	Series		
N2732A	Rackmount kit for 7000 Series		
N6456A	Rackmount kit for 2000 and 3000		
	X-Series		
N2763A	Rackmount kit for 4000 X- Series		
N2111A	Rack mount kit for 6000 X-Series		



N2916B rackmount kit for 5000/6000 Series



## Miscellaneous Accessories (Continued)

#### Probe positioners

- Easy-to-manipulate probe arms for hands-free browsing
- One- or two-articulated arms with stable high-mass base (N2784A and N2785A)
- Quick and stable XY positioning (N2786A)
- Stable 3D probe positioning for hard-to-reach XYZ access (N2787A
- Compatible with most scope probes
- Applications: Hands-free browsing for electronic components on PC board

The N2784A and N2785A probe positioners provide quick and stable X-Y positioning for PC boards and devices that require hands-free probing.

Unlike other probe positioners that require multiple adjustments to lock the probe holder into position, the N2784A and N2785A need only the "lift and drop" motion to put the probe in place. The weight stabilization technique used in these probe holders keeps constant pressure at the probing point so the probe tip stays in position even when the target board is bumped.

The N2786A is a low cost, easy-to-use X-Y axis probe holder for general purpose probing applications. The two-legged positioner is designed to be easy to use-the positioner itself has no controls to position it in place.


The N2787A is a 3D probe positioner with a flexible, articulating arm that can be quickly positioned in a variety of configurations.

For more information about Keysight's probe positioners, refer to literature number 5989-9131EN.

#### Ordering information

Product number	Description
N2784A <sup>1</sup>	1-arm probe positioner
N2785A 1	2-arm probe positioner
N2786A	2-leg probe positioner
N2787A	3D probe positioner

1. Includes 3x magnifying glass, arm strap, cable tie, probe rest, and manual.



N2784A one-arm probe positioner



N2786A 2-leg probe positioner



N2787A 3D probe positioner



# T2A Probe Interface Adapter

- Enables Tektronix TekProbe-BNC level 2 probes to connect to Keysight's AutoProbe interface on InfiniiVision 3000 X-, 4000 X-, 6000 X-, 5000, 6000, and 7000 oscilloscopes
- An easy-to-use plug-on adapter to the Keysight oscilloscope's AutoProbe interface
- Provides necessary probe power, calibration, and offset control as needed to the attached TekProbe probe

The N2744A T2A interface adapter enables selected TekProbe interface level 2 probes to be used with Keysight oscilloscopes with the AutoProbe interface. Existing TekProbe-BNC probe types can simply be plugged into the T2A adapter, which is then plugged directly into any AutoProbe input channel on an InfiniiVision or Infiniium oscilloscope. Select the probe model in the scope menu and the Keysight oscilloscope sets up the attenuation factor and the probe type automatically. The T2A interface adapter supplies the necessary probe power, calibration (for selected models only), and offset control as used by the connected TekProbe probe. The adapter is targeted for customers using both Tek active probes with TekProbe-BNC level 2 interfaces and Keysight oscilloscopes with the AutoProbe interface.

#### Tek probe compatibility

The N2744A T2A adapter supports only the probes listed with TekProbe interfaces.

# AC/DC current probe

TCP202 50-MHz AC/DC current probe



#### Single-ended active probes

P6243	Single-ended active probe, 1 GHz,	
	10:1 without offset control	
P6245	Single-ended active probe,	
	1.5 GHz, 10:1 with offset control	
P6205	Single-ended active probe,	
	750 MHz, 10:1 without offset	
	control	
P6241	Single-ended active probe, 4 GHz,	
	10:1 with offset control	
P6249	Single-ended active probe, 4 GHz,	
	5:1 with offset control	

#### Differential active probes

P5205 or	Differential probe, 100 MHz,	
P5205A	50:1/500:1 with offset control	
P5210 or	Differential probe, 50 MHz,	
P5210A	100:1/1000:1 with offset control	
P6246	400 MHz, 10:1/1:1 with offset	
	control	
P6247	1 GHz, 10:1/1:1 with offset control	
P6248	1.5 GHz, 10:1/1:1 with offset	
	control	
P6250	500 MHz, 50:1/5:1 with offset	
	control	
P6251	1 GHz, 50:1/5:1 with offset control	



### Keysight scope compatibility

- Keysight InfiniiVision 6000 X-Series with software version 6.00 or higher
- Keysight InfiniiVision 3000 X-/4000 X-Series with software version 1.10 or higher
- Keysight InfiniiVision 5000, 6000, and 7000 Series and future revisions (except 6000 100-MHz) with software version 06.16 or higher

## Optical-to-Electrical Converters (works with InfiniiVision 5000, 6000 and 7000 with version 6.16 software only)

P6701B	1 GHz optical-to-electrical	
	converter with FC/PC connector	
P6703B	1.2 GHz optical-to-electrical	
	converter with FC/PC connector	
P6711	250 MHz optical-to-electrical	
	converter	
P6713	300 MHz optical-to-electrical	
	converter	

#### Ordering information

N2744A T2A probe interface adapter



# Recommended Probes for Low-/Mid-speed Bus Measurements

Applications	Speed and signal type	Recommended probe	Required probe bandwidth
LIN	10 kHz, single-ended	SE passive	> 100 MHz
ARINC 425	1000 kbps, differential	N2792A/N2818A	200 MHz
CAN	1 Mbps, differential	N2792A/N2818A	200 MHz
MIL-STD 1553	1 Mbps, differential ± 25 Vpp	N2792A/N2818A	200 MHz
I <sup>2</sup> S (audio)	~2.8 MHz, single-ended	SE passive	> 100 MHz
I <sup>2</sup> C/SMbus	< 4 MHz, single-ended	SE passive	> 100 MHz
RS232/UART	< 10 Mbps, single-ended	SE passive	> 100 MHz
RS422/485	10 Mbps, differential	N2792A/N2818A	200 MHz
FlexRay	10 Mbps, differential	N2792A/N2818A	200 MHz
SPI	1 to 100 MHz, single-ended	SE passive or N2795A	> 100 MHz passive or 1 GHz active
MOST	150 Mbps, differential	N2750A	1.5 GHz
USB 2.0	480 Mbps, differential	N2750A	1.5 GHz





Keysight Oscilloscopes

Multiple form factors from 20 MHz to > 90 GHz | Industry leading specs | Powerful applications





#### www.axiestandard.org

AdvancedTCA® Extensions for Instrumentation and Test (AXIe) is an open standard that extends the AdvancedTCA for general purpose and semiconductor test. The business that became Keysight was a founding member of the AXIe consortium. ATCA®, AdvancedTCA®, and the ATCA logo are registered US trademarks of the PCI Industrial Computer Manufacturers Group.



#### www.lxistandard.org

LAN eXtensions for Instruments puts the power of Ethernet and the Web inside your test systems. The business that became Keysight was a founding member of the LXI consortium.



#### www.pxisa.org

PCI eXtensions for Instrumentation (PXI) modular instrumentation delivers a rugged, PC-based high-performance measurement and automation system.

# Download your next insight

Keysight software is downloadable expertise. From first simulation through first customer shipment, we deliver the tools your team needs to accelerate from data to information to actionable insight.

- Electronic design automation (EDA) software
- Application software
- Programming environments
- Productivity software



Learn more at www.keysight.com/find/software

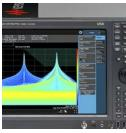
Start with a 30-day free trial. www.keysight.com/find/free\_trials



#### **Evolving Since 1939**

Our unique combination of hardware, software, services, and people can help you reach your next breakthrough. We are unlocking the future of technology. From Hewlett-Packard to Agilent to Keysight.







#### myKeysight

#### myKeysight

#### www.keysight.com/find/mykeysight

A personalized view into the information most relevant to you.

#### http://www.keysight.com/find/emt\_product\_registration

Register your products to get up-to-date product information and find warranty information.

KEYSIGHT SERVICES
Accelerate Technology Adoption.

#### **Keysight Services**

#### www.keysight.com/find/service

Keysight Services can help from acquisition to renewal across your instrument's lifecycle. Our comprehensive service offerings—onestop calibration, repair, asset management, technology refresh, consulting, training and more—helps you improve product quality and lower costs.



#### Keysight Assurance Plans

#### www.keysight.com/find/AssurancePlans

Up to ten years of protection and no budgetary surprises to ensure your instruments are operating to specification, so you can rely on accurate measurements.

#### Keysight Channel Partners

#### www.keysight.com/find/channelpartners

Get the best of both worlds: Keysight's measurement expertise and product breadth, combined with channel partner convenience.

TekProbe®, TEKTRONIX® and TEK® are registered trademarks of Tektronix, Inc.

www.keysight.com/find/probes

For more information on Keysight Technologies' products, applications or services, please contact your local Keysight office. The complete list is available at: www.keysight.com/find/contactus

#### **Americas**

Canada (877) 894 4414 Brazil 55 11 3351 7010 Mexico 001 800 254 2440 United States (800) 829 4444

#### Asia Pacific

Australia 1 800 629 485 China 800 810 0189 800 938 693 Hong Kong 1 800 11 2626 India Japan 0120 (421) 345 Korea 080 769 0800 1 800 888 848 Malaysia Singapore 1 800 375 8100 Taiwan 0800 047 866 (65) 6375 8100 Other AP Countries

#### Europe & Middle East

For other unlisted countries: www.keysight.com/find/contactus (BP-9-7-17)

Opt. 3 (IT)

0800 0260637



United Kingdom

#### www.keysight.com/go/quality

Keysight Technologies, Inc. DEKRA Certified ISO 9001:2015 Quality Management System

This information is subject to change without notice. © Keysight Technologies, 2012 - 2017 Published in USA, November 8, 2017 5968-8153EN

www.keysight.com



